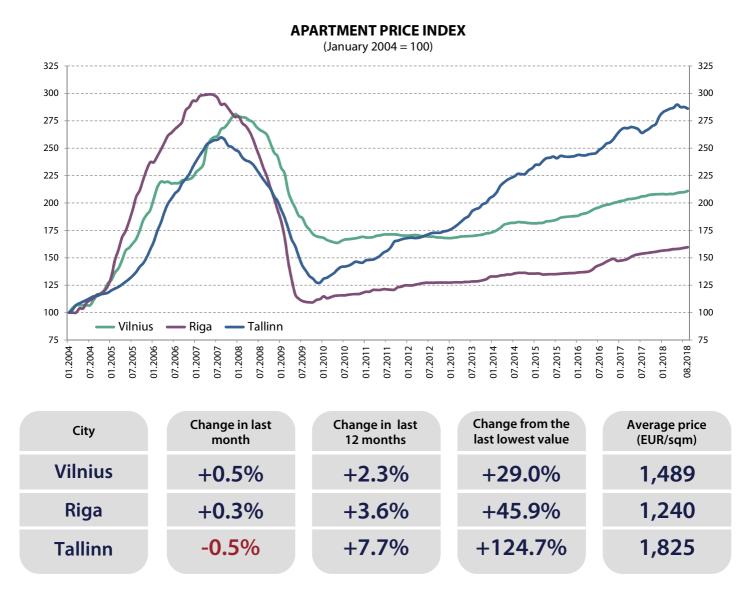
Ober-Haus Baltic Apartment Price Index

August 2018



OBER 🐯 HAUS

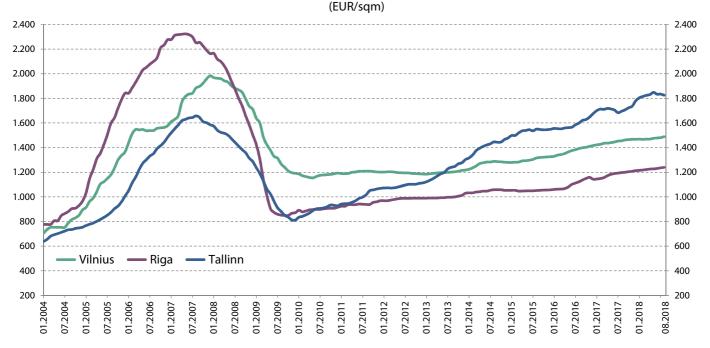
Apartment prices in Vilnius increased by **0.5%** to **1,489 EUR/sqm** in August 2018. During a year apartment prices in Vilnius increased by **2.3%** and since the last lowest price level in May 2010, apartment prices are higher by 29.0% (by 334 EUR/sqm). In January-August 2018, compared to the same period of the previous year, the number of apartment transactions in Vilnius increased by 6.4%.

In August 2018 apartment prices in Riga increased by **0.3%** to the average price of **1,240 EUR/sqm**. Over the past 12 months, the average apartment price has increased **3.6%**. In January-August 2018, compared to the same period of the previous year, the number of apartment transactions in Riga decreased by 6.7%.

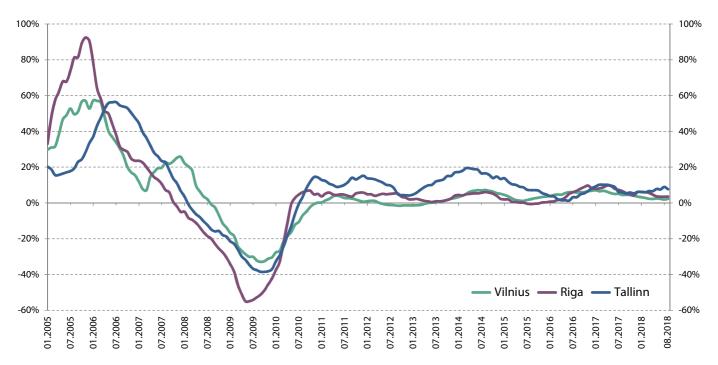
The average apartment price in Tallinn decreased by **0.5%** to **1,825 EUR/sqm** in August 2018. Over the past 12 months, the average apartment price has increased **7.7%**. In January-August 2018, compared to the same period of the previous year, the number of apartment transactions in Tallinn increased by 2.1%.

Ober-Haus Baltic Apartment Price Index

AVERAGE APARTMENT PRICES



ANNUAL APARTMENT PRICE CHANGES



The Ober-Haus Baltic Apartment Price Index is the ownership of **Ober-Haus Real Estate Advisors**. Any information related to the content must be accompanied by reference to **Ober-Haus Real Estate Advisors**.

OBER 🐯 HAUS

August 2018